

## /lumil > Partitions



## CONTENTS

#### **SMARTIA PARTITIONS**

INTRODUCTION

2

#### SMARTIA P100 SLIM

GENERAL INFO	8
TECHNICAL CHARACTERISTICS	10
DRAWING SECTIONS	14

#### SMARTIA P200 SLIM

GENERAL INFO	20
TECHNICAL CHARACTERISTICS	22
DRAWING SECTIONS	24

#### SMARTIA P150 URBAN

P100 STANDARD	36
DRAWING SECTIONS	32
TECHNICAL CHARACTERISTICS	30
GENERAL INFO	28

P200 STANDARD	38



#### EMBRACING MINIMALISM IN GLASS PARTITION WALLS

SMARTIA P100 Slim, P200 Slim & P150 Urban are ALUMIL's proposals for minimal partitioning systems of extraordinary performance, ideal for the construction of glass dividers in modern office buildings, meeting rooms, hotels, airports and other special facilities.

## Designed to "unify" separate spaces in style.



### **BRING LIGHT IN...**



#### Maximum transparency & lighting

Single or double glazing surfaces, with less visible aluminium, allow the unimpeded diffusion of natural and artificial light. Spaces become easily illuminated, more energy efficient and undoubtedly comfortable to work in.



#### Top sound insulation

Noisy environments, overcrowded with vibrant meetings can affect workplace concentration. Our partitioning systems guarantee enhanced levels of sound reduction and acoustic privacy, creating quiet zones within your office area (up to 49 dB).



#### Absolute minimalism and upgraded aesthetics

Straight and thin lines of aluminium create unnoticed frames and grids, offering elegant proposals for modern office premises. Less aluminium, more style!

## **KEEP NOISE OUT!**


# $\longleftrightarrow$ High sturdiness & large dimensions

Despite their minimal design, the aluminium frameworks are characterized by top robustness and allow single-piece constructions of great dimensions, i.e., glass walls from floor to ceiling.



#### Wide range of technical solutions


These three versatile series allow the creation of complex typologies (e.g., "T" or "cross" structures), with adjustable corners, closed or open-air glass walls and functional doors.



## THREE DISTINCT SERIES TO MEET ALL PROJECT NEEDS



The main proposal for glass partitions of minimal design, ideal for modern office buildings. A very useful tool for architects, with a wide range of technical solutions to meet complex project needs.



### >SMARTIA P150 Urban

Single glazed glass walls, framed around with aluminium profiles at different levels. The series allows the creation of profile grids with a distinguishing steel look; a unique proposal for the interior design.





Double glazed partitioning system with unframed glass panels, firmly attached to the aluminium framework. The subframe stays concealed (structural), thanks to the perimetrical ceramic coating.



### **DIVIDE SPACES EFFICIENTLY**



## Minimal glass walls, ideal for boosting working productivity and creativity

SMARTIA P100 Slim is a minimal aluminium-framed office partition with double glazing. High aesthetics and a wide range of sturdy applications upgrade the working conditions.



## **ENJOY PRIVACY**

#### **ADVANTAGES**


- Very thin aluminium profiles and well decreased sight lines to enhance lighting levels.
- Attention to detail, to achieve highly stylish result.
- High sound insulation for comfortable working conditions.
- Technical complexity, e.g. adjustable corner, thanks to additional aluminium profiles.
- Concealed and robust aluminium framework to allow constructions of large dimensions, from floor to ceiling.





## TECHNICAL

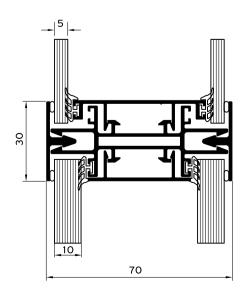
- Visible face width 30 mm & basic depth 70 mm.
- Door sash of same thickness (30 mm).
- ALUMIL design handle & hinge set (up to 80 Kg per sash).
- Double glazing from 5+5 mm to 10+10 mm thickness.
- Sound reduction 47 dB (fixed) & 42 dB (door).
- Max door dimension, up to  $1.0 \times 2.7 \text{ m}$ .



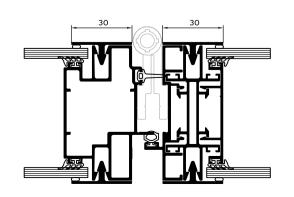
## CHARACTERISTICS

GLASS WALL DETAIL












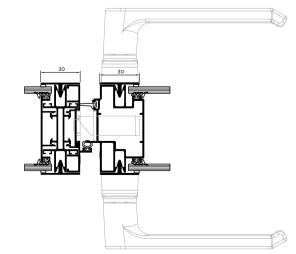








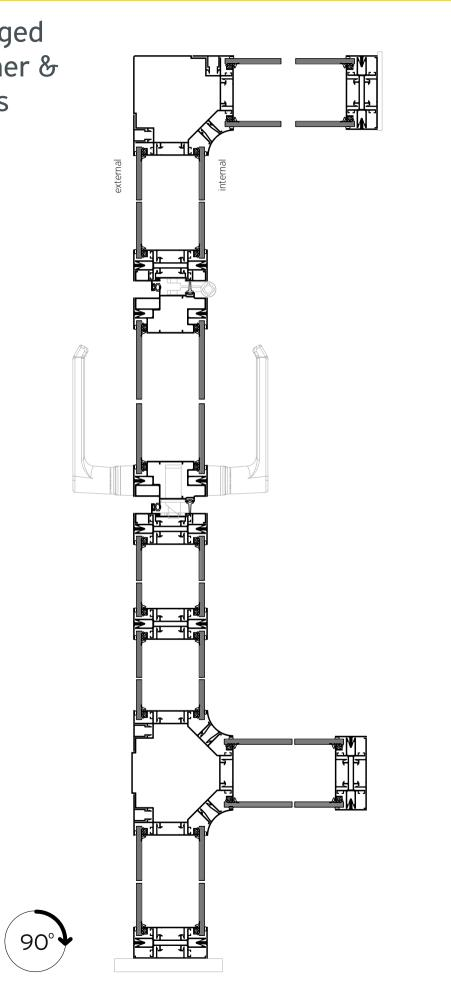
## CHARACTERISTICS



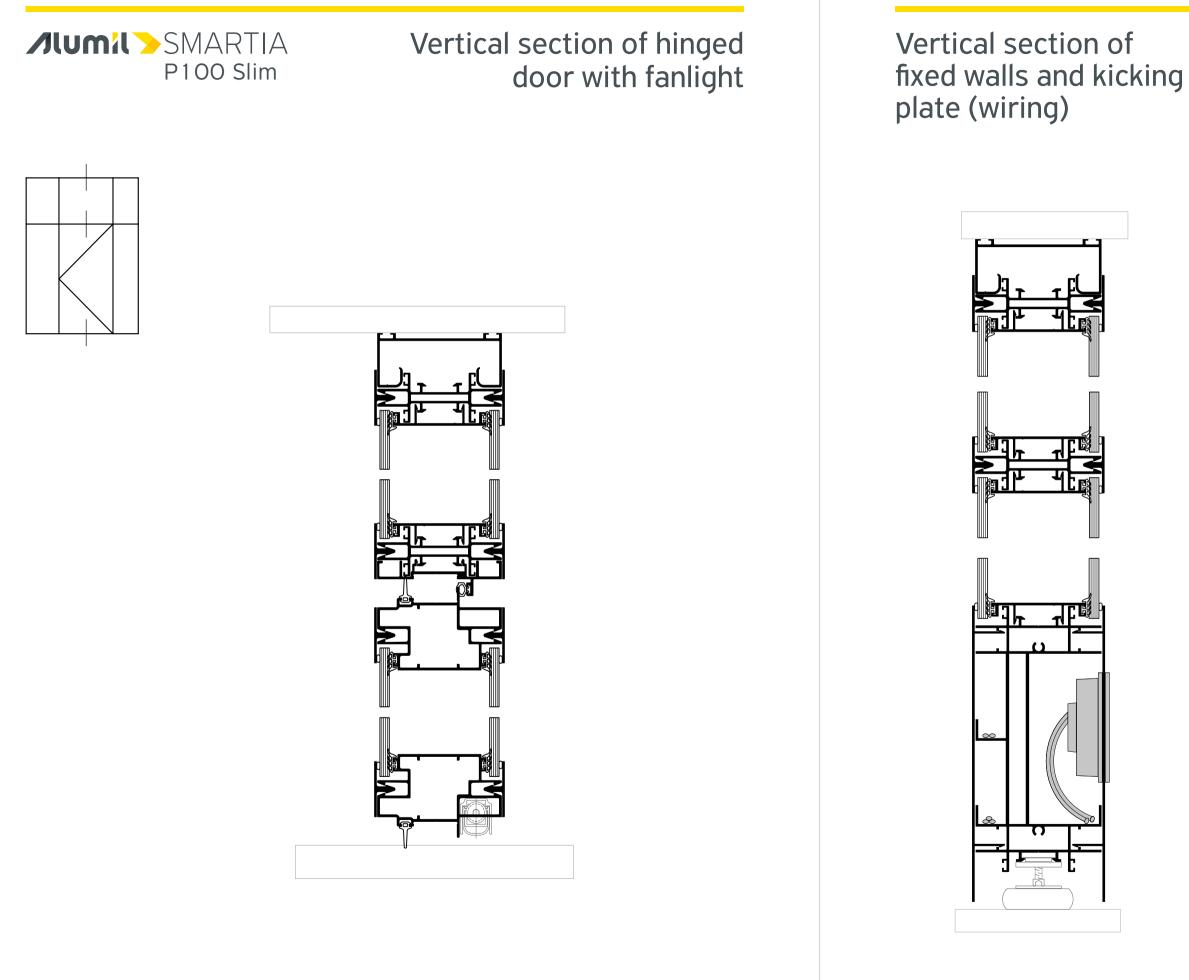


## Fixed parts with hinged door panel

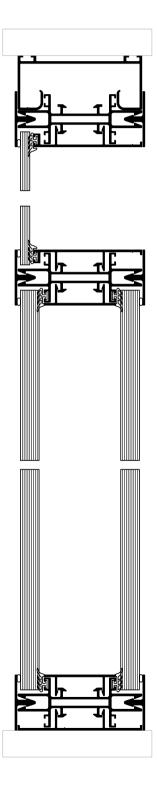
Ś 90° Fixed parts with hinged door panel and corner & "T" shape structures



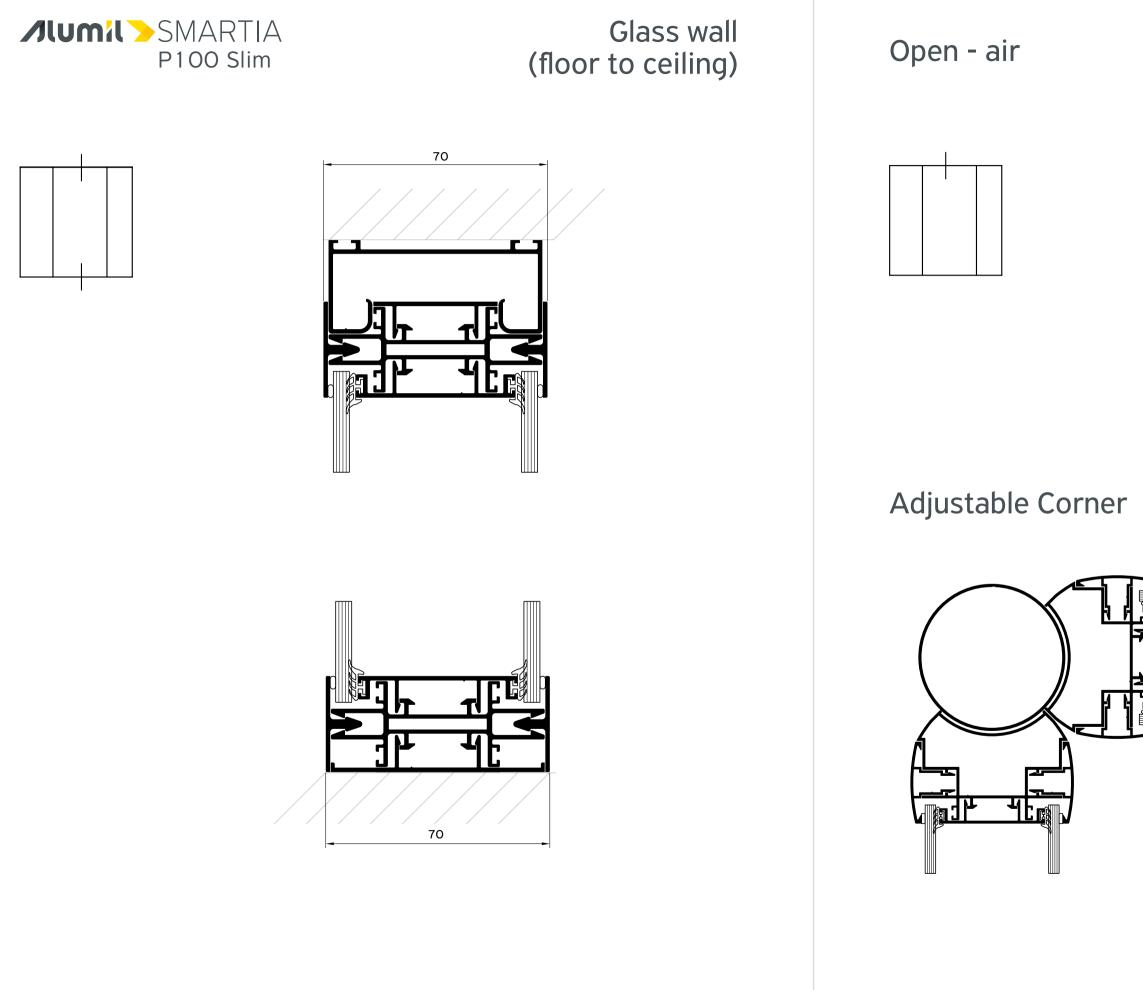
15

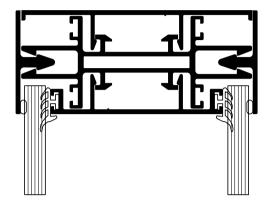


## Single and double glazing



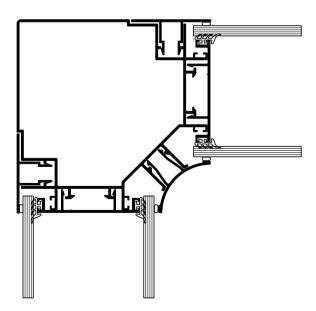
#### 17





## Fixed corner








## STRUCTURAL ELEGANCE FOR TOTAL TRANSPARENCY

## SMARTIA P200 Slim is a structural partitioning system

with large glass panels hanging on the concealed aluminum framework, at both sides.

The series offers **sound-insulated** spaces for concentration, rich lighting and undoubtedly modern aesthetics.



#### **ADVANTAGES**

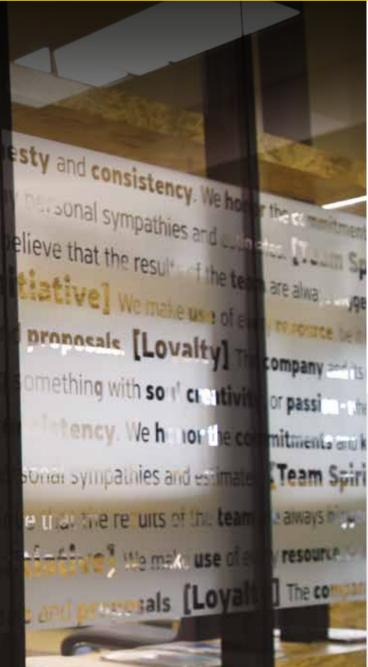
- Modern aesthetics with fully glazed wall surfaces (structural).
- Minimal design thanks to the very thin lines (49 mm).
- High sound insulation for comfortable working conditions.
- Possibility of complex typologies, e.g., cross or "T" shape structures.
- Concealed and robust aluminium framework to allow large dimensions.



## /IUmil > SMARTIA terized ing influ and and atio of al

haracterized by openness, how sty and consistency. We had nd achieve petter re. -. We relieve that the result filthe to ation and constructive dialogue. [In f all. The company supports new ideas dern Greeks often use to describe d nness, honesty a w/ external factors or by tieve beiller results. We d constructive dialogue pany supports new

- Visible face width 49 mm and basic depth 98 mm (depending on the glass thickness).
- ALUMIL design handle & hinge set (up to 80 Kg per sash).
- Sash with one structural side and one with glazing bead.
- Sound reduction 49 dB (fixed) & 38 dB (door).
- Max door dimensions, up to 1.0 x 3.0 m.



## **TECHNICAL**

**GLASS WALL DETAIL** 



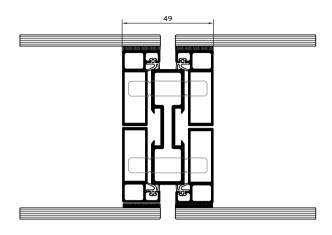
DOOR HANDLE DETAIL

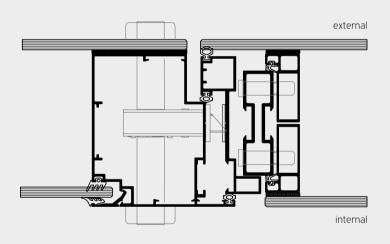


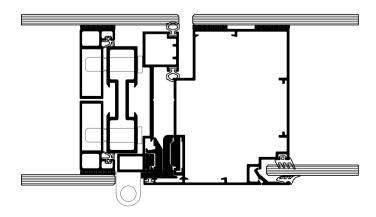
#### DOOR HINGE DETAIL

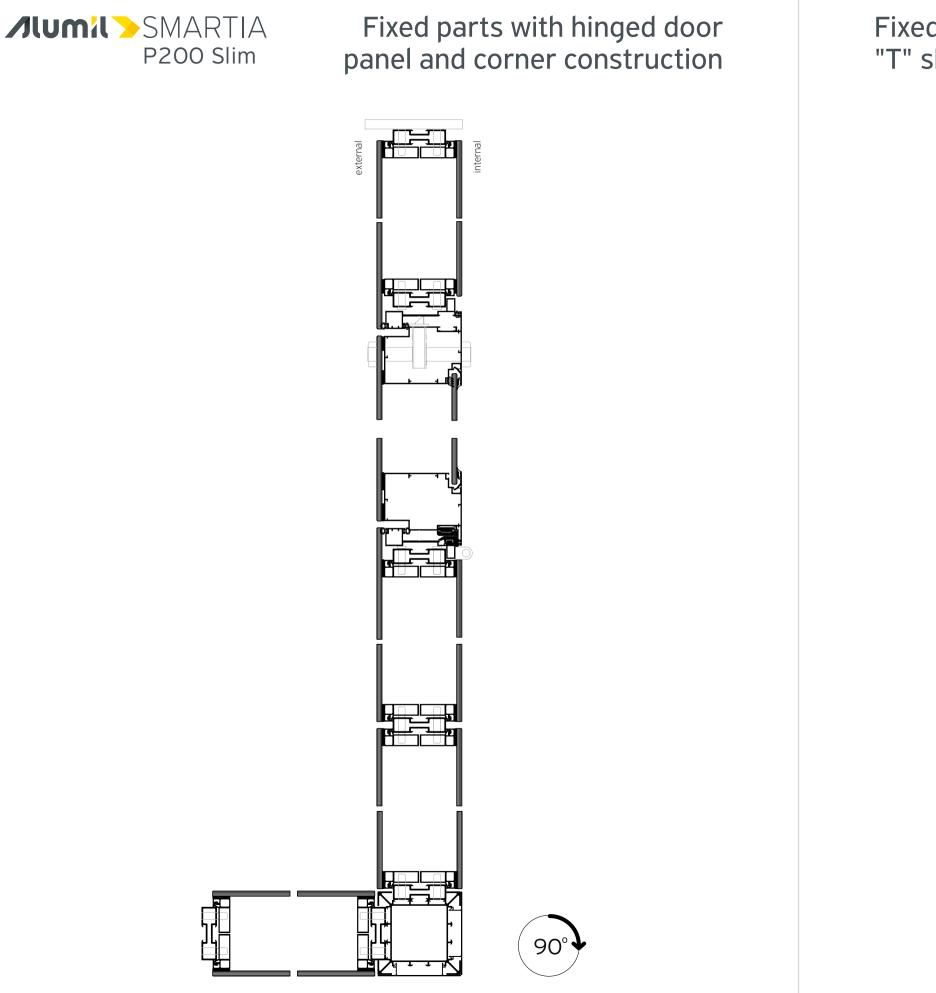


### **CHARACTERISTICS**



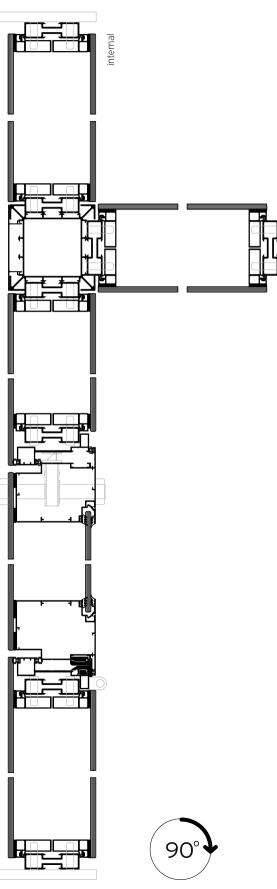


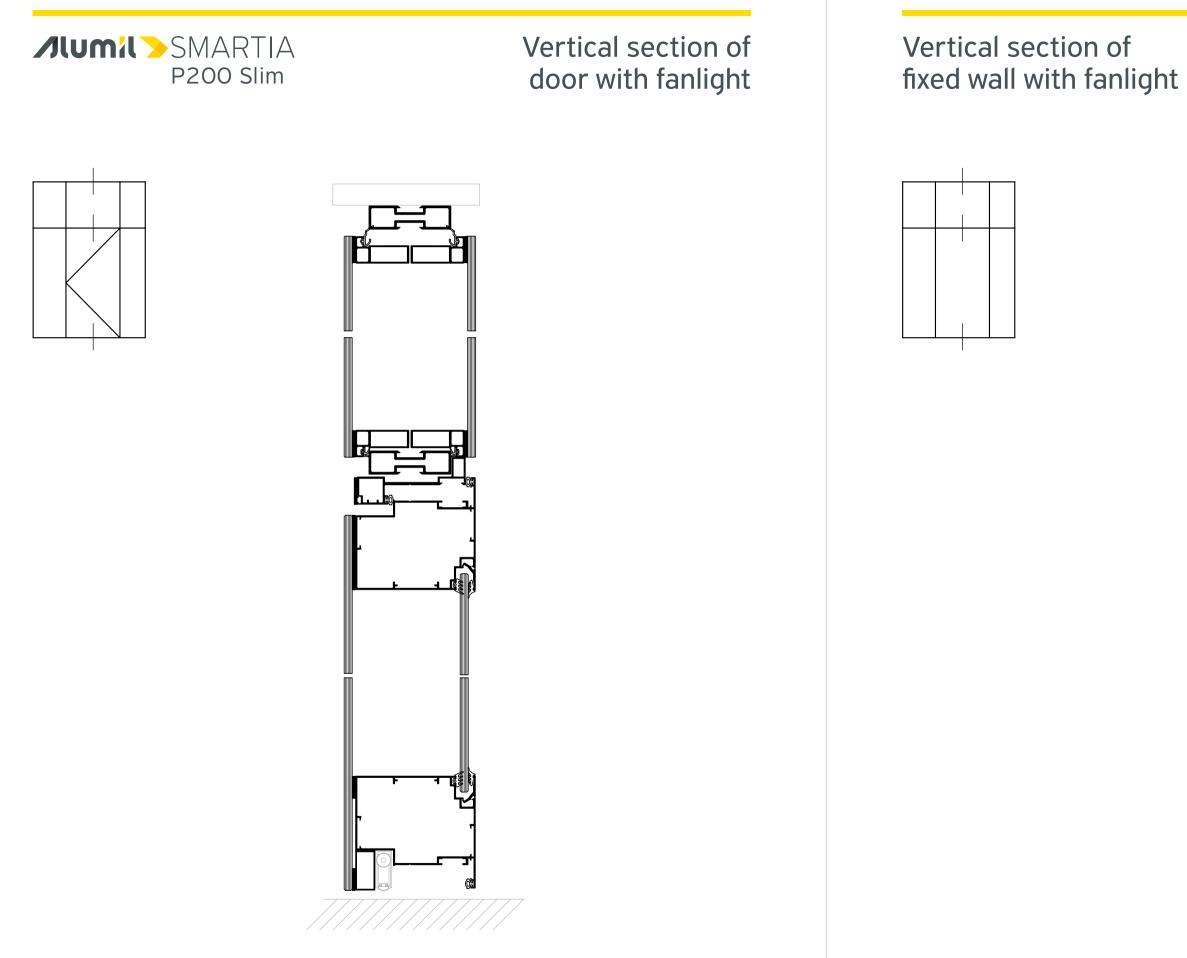


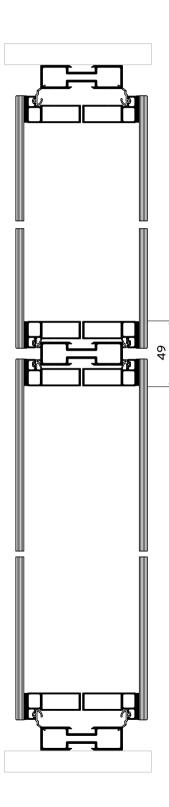


### Fixed parts with hinged door panel and "T" shape construction

external









### **OFFICE PARTITIONS,**

## SMARTIA P150 is an additional proposal for office partitions,

which consists of single glass panels, firmly fixed on a "multi-leveled" aluminium framework. Quite light and with small or larger frames, the series has a distinguishing "Steel Look".



## UNIQUE IN STYLE

#### **ADVANTAGES**

- Unique design for modern office facilities.
- Quite robust for floor-to-ceiling constructions.
- Sufficient sound insulation.
- Possibility of complex typologies, e.g., cross or "T" shape structures.

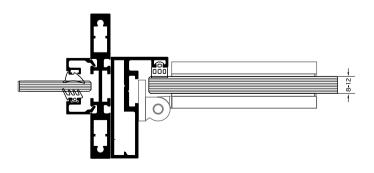
#### **STEEL LOOK**



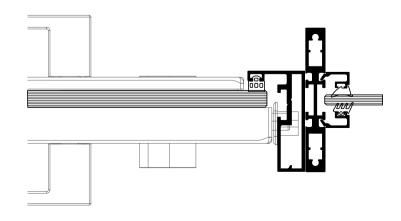




HINGE DETAIL



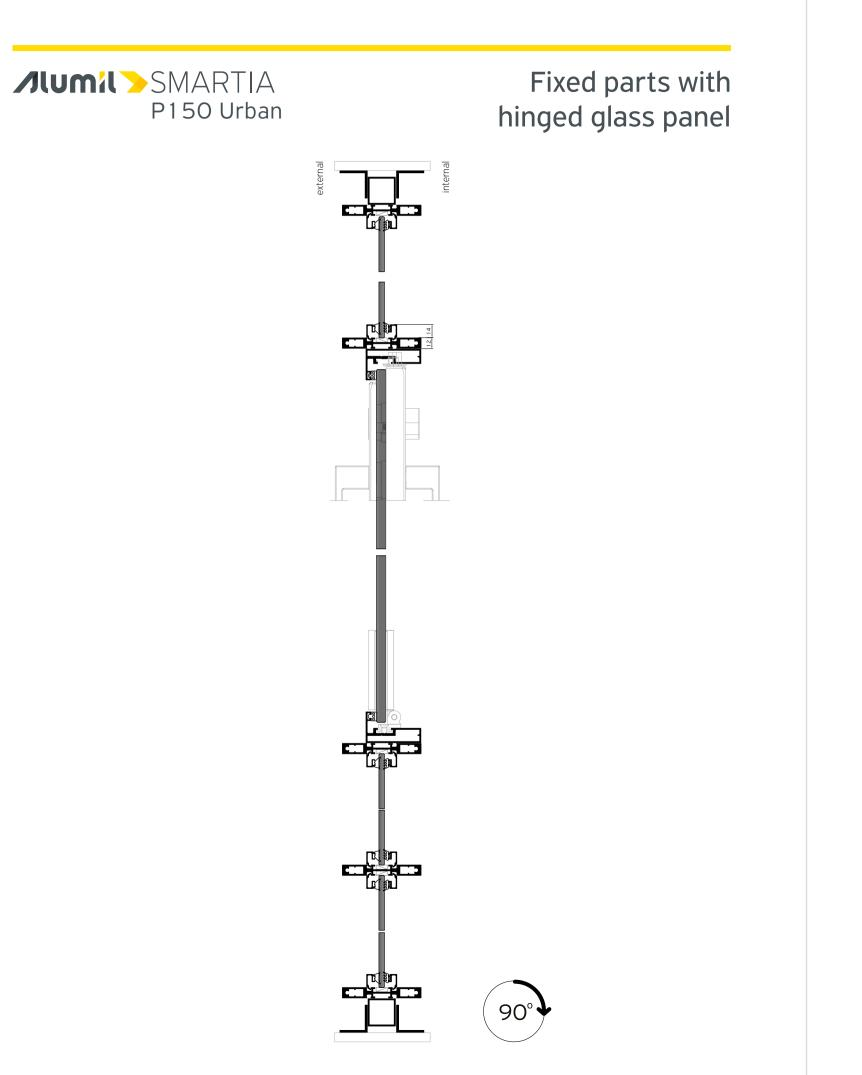
HANDLE LOCK DETAIL



## CHARACTERISTICS

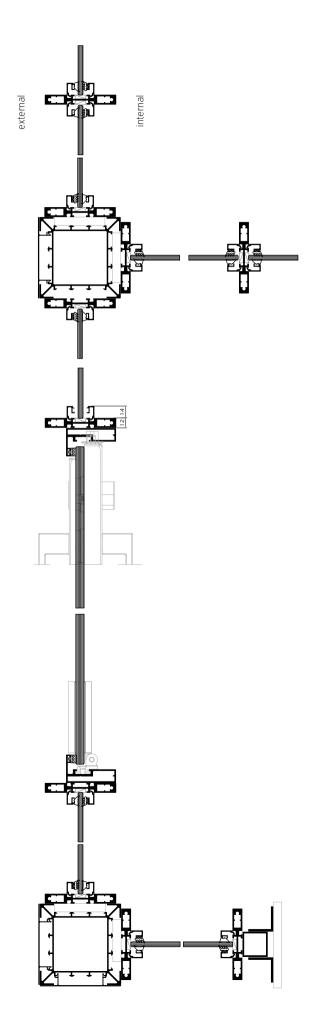
- Visible aluminium face width 40 mm.
- Fixed walls with 6mm glass thickness.
- Frameless glass door of 10mm thickness, up to 1.0 x 2.6 m.
- Special handle & hinges set (up to 65 Kg per sash).
- Combined with P100 mullions for complex typologies (i.e., "T" shape).
- Sound reduction 34 dB.





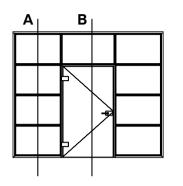
Fixed parts with hinged glass panel, corner and "T" shape construction



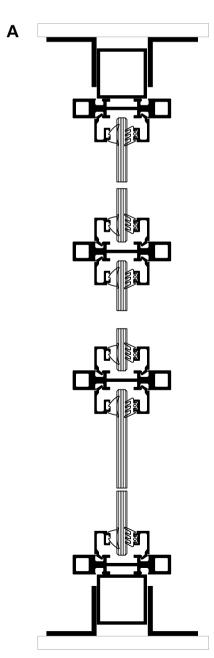




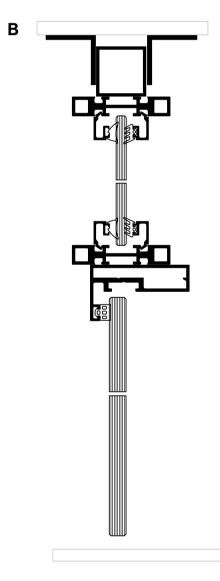


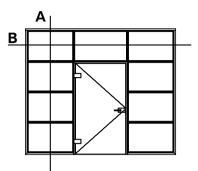


Vertical section of triple

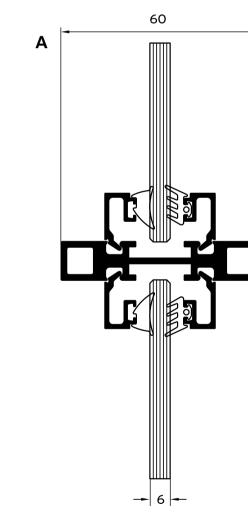


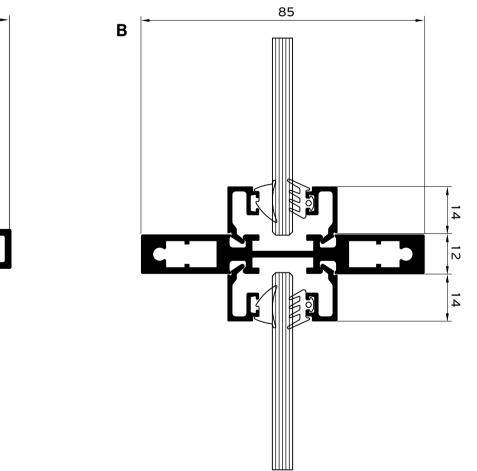
### Vertical section of door with fanlight





### Horizontal transom





Vertical transom






SMARTIA P100 Standard is a classic interior partitioning system in straight and thin lines,

a bit wider than its slim version, P100 Slim (39 instead of 30mm). The series offers solutions widely implemented for offices, meeting rooms and banqueting, and wherever partitioning is a matter of purpose and style.

#### **TECHNICAL CHARACTERISTICS**

- Visible face width 39 mm & basic depth 70 mm.
- Door panel variety, i.e., flat and curved aluminium, wooden or frameless.
- Double glazing, 5+5 up to 10+10mm.
- Sound reduction 45 dB.
- Max door dimensions, up to 1.0 x 2.6 m.







## SMARTIA P200 Standard is a partitioning system with elegant lines and high aesthetics,

ideal for modern business premises. Its face width is larger than its slim version (90 mm instead of 49 mm),

but with greater sturdiness and variety on door panels (structural, semi-structural, etc.).





#### **TECHNICAL CHARACTERISTICS**

- Visible face width 90 mm and basic depth 98 mm (depending on the glass thickness).
- Door with one or both-sided structural design.
- ALUMIL design handle & hinge set (80 Kg per sash).
- Complete variety of typologies, cross and "T" shape structures included.
- Sound reduction 42 dB.
- Max door dimensions, up to 1.0 x 3.0 m.



#### www.alumil.com

DISCOVER MORE:



#### ALUMIL MIDDLE EAST DMCC

MAZAYA BUSINESS AVENUE BB1 29TH FLOOR, OFFICE #2907 JUMEIRAH LAKES TOWERS, DUBAI, UAE TEL.: +971 4 4425930 FAX: +971 4 4416528 EMAIL: marketing.uae@alumil.com www.alumil.ae

ALUMIL HEADQUARTERS

KILKIS INDUSTRIAL AREA KILKIS - GR 61100 TEL.: +30 23410 79300 FAX.: +30 23410 71988 E-MAIL: info@alumil.com



#### ALUMIL MIDDLE EAST DMCC

MAZAYA BUSINESS AVENUE BB1 29TH FLOOR, OFFICE #2907 JUMEIRAH LAKES TOWERS, DUBAI, UAE TEL.: +971 4 4425930 FAX: +971 4 4416528 EMAIL: marketing.uae@alumil.com 11111

#### ALUMIL HEADQUARTERS

KILKIS INDUSTRIAL AREA KILKIS - GR 61100 TEL.: +30 23410 79300 FAX.: +30 23410 71988 E-MAIL: info@alumil.com

#### www.alumil.ae

## /lum/l

100

77