



# CONTENTS

#### **SMARTIA M450**

DESIGN PHILOSOPHY & CHARACTERISTICS	4
SENSE OF FREEDOM	8
ATTENTION TO DETAIL	10
EXPLOITING EVERY CONTEMPORARY NEED	12
SECTIONS	14
INSTALLATION	24
APPLICATIONS	26
PERFORMANCE	27



#### **SMARTIA M450**

represents the next generation of advanced systems for minimal lift & slide and regular sliding doors.

Maximum view, limitless solutions.

#### **∕NUMIL>**SMARTIA M450

#### **DESIGN PHILOSOPHY**

#### **©** CHARACTERISTICS

SMARTIA M450 meets the demanding requirements of...

contemporary residences for high thermal insulation and modern aesthetics.



- Basic system's depth 45 mm.
- Minimal and innovative design with 25 mm of visible aluminium face width at the interlocking profile, both for lift & slide and sliding typologies.
- High thermal insulation with patented thermally efficient typologies.
- Easy to clean frame, with invisible water evacuation and less visible depth.
- It is ideal for new buildings and renovations, as it provides flexibility of construction and a wide variety of typologies.



# TECHNICAL

## CHARACTERISTICS



VISIBLE ALUMINIUM FACE WIDTH	124,5 mm LIFT & SLIDE 114 mm SLIDING
FRAME HEIGHT	45 mm
FRAME WIDTH	113 mm
SASH HEIGHT	88 mm LIFT & SLIDE 77,5 mm SLIDING
SASH WIDTH	45 mm
INTERLOCKING PROFILE WIDTH	25 / 91,5 mm LIFT & SLIDE 25 / 81 mm SLIDING
GLAZING	27 UP TO 36 mm
INSULATION	POLYAMIDES 40 & 24 mm

**∕IUmil** >SMARTIA M450 **SENSE** 

#### OF FREEDOM

# Minimal design that enhances natural light,

thanks to the narrow interlocking profile of **only 25 mm** visible aluminium face width.






A unique and innovative solution for lift & slide typologies with the narrowest interlocking profile.



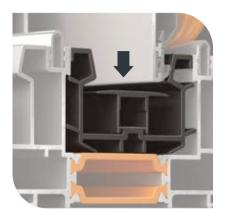
The narrow interlocking profile is available for both lift & slide and regular sliding typologies.



#### **ATTENTION**

#### TO DETAIL

Narrow depth into the frames due to the specially designed PVC profiles. They are installed either in the bottom frame or perimetrically to cover water evacuation and make the cleaning process easier.






High quality PVC profiles with UV-protection that preserve their durability and texture under intense exposure to solar radiation.

High thermal insulation performance, achieved with fiberglass reinforced polyamides of 40mm & 24mm width. Along with the PVC profiles, they contribute to green buildings design, emphasizing on energy & money saving.





The door sash glides easily and quietly on the rails made of stainless steel
AISI 316L.

The system's sliding mechanism provides up to 4 locking points and optional cylinder use, offering high safety & top functionality.



The system's lift & slide mechanism allows the sash to open and close easily - even wider and heavier sashes, offering high functionality & smooth gliding.







High quality brushes with triple membrane for regular sliding typologies, contribute significantly to the system's overall performance.



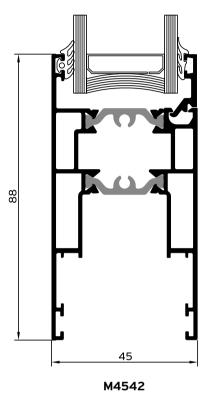
The system SMARTIA M450 is characterized by its flexibility as it offers 4 different sashes that cover every construction need. Less aluminium frame, robust profiles, ease of

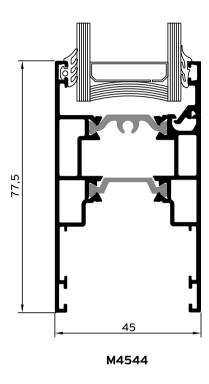
fabrication, regardless of what the requirement is, there is an ideal solution to fulfill it.

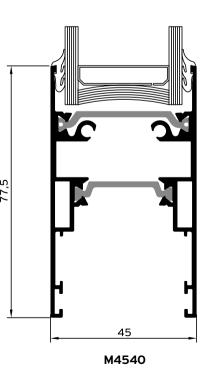
PROFILES					
	M4542	M4544	M4540	M4538	
MECHANISM					
LIFT & SLIDE	•				
SLIDING	•	•	•	•	
LOCKING POINTS					
MULTIPLE	•	•	•	•	
SINGLE					
INTERLOCKING PROFILE					
STANDARD	•	•	•	•	
NARROW 25 mm	•	•	•		
GLAZING					
GLAZING BEAD	•	•			
GLAZING WIDTH	27-32	27-32	27-36	36	
PERFORMANCE					
Uf	2,7	2,7	2,6	2,6	

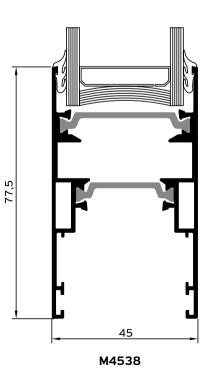
## **EXPLOITING**

#### **EVERY CONTEMPORARY NEED**



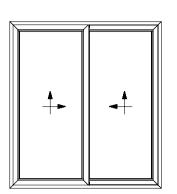


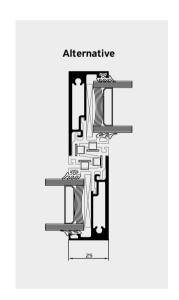


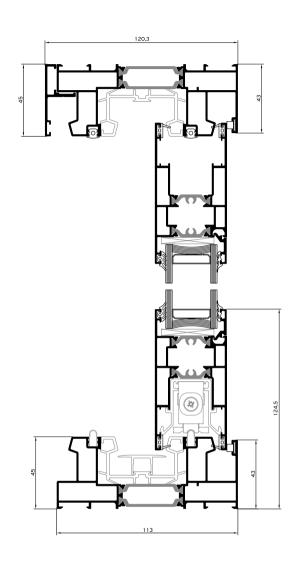


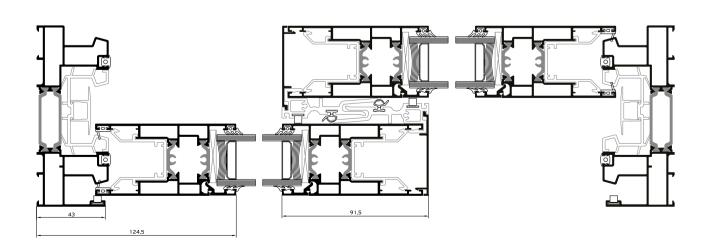
#### **∕NUMIL>**SMARTIA M450

LIFT & SLIDE 2 Sashes / 2 Track



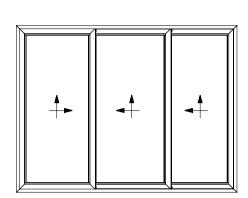


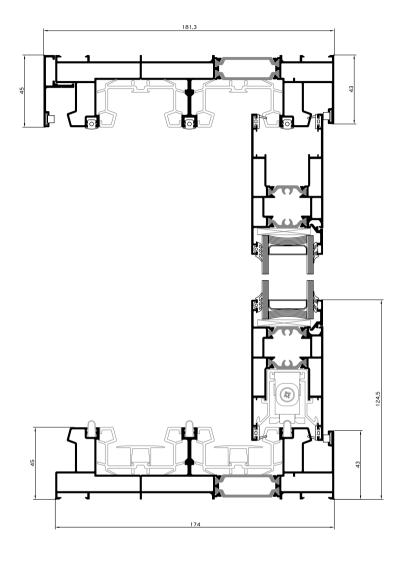


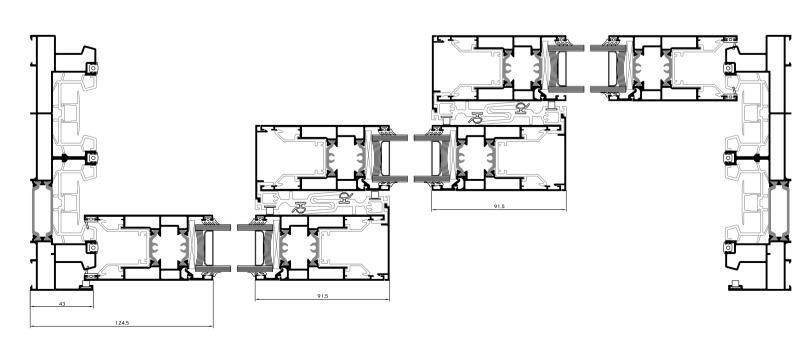


## LIFT & SLIDE

3 Sashes / 3 Track



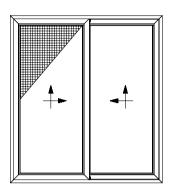


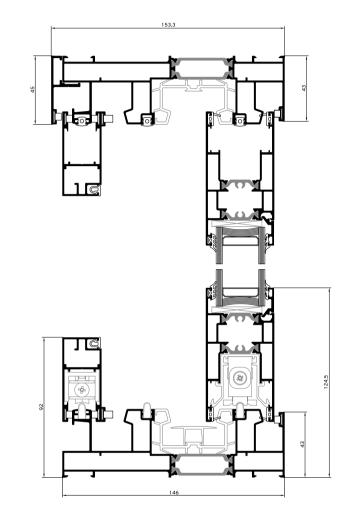


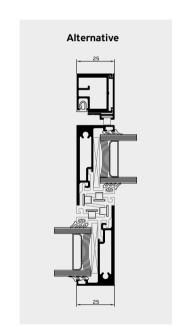
#### **∕lumil>**SMARTIA M450

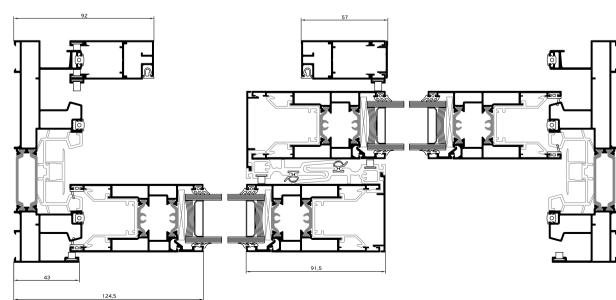
## LIFT & SLIDE

2 Sashes / 2 Track / Flyscreen



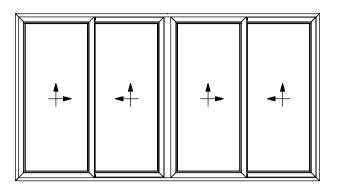


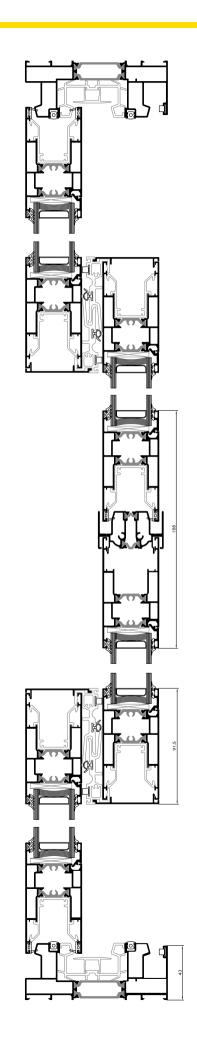


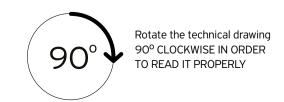


## LIFT & SLIDE

4 Sashes / 3 Track



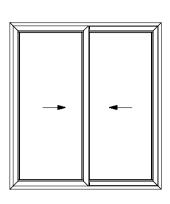


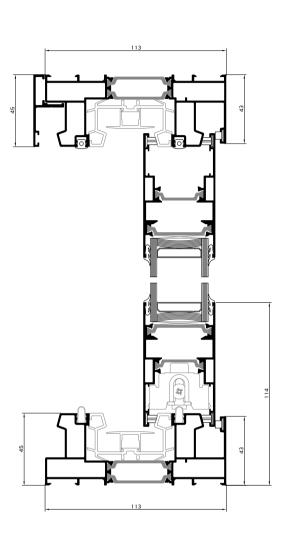


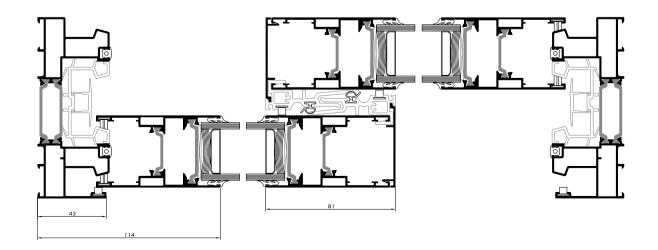
#### **∕NUmil>**SMARTIA M450

## **SLIDING**

2 Sashes / 2 Track

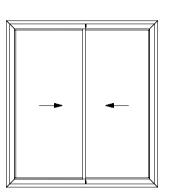


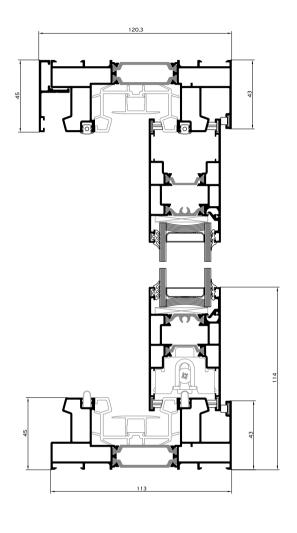


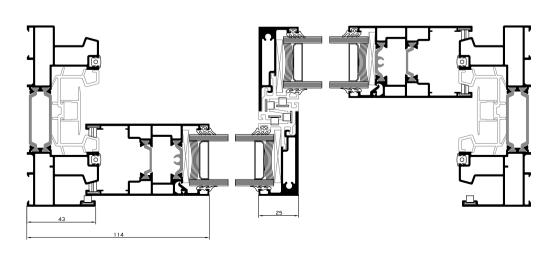


## **SLIDING**

2 Sashes / 2 Track



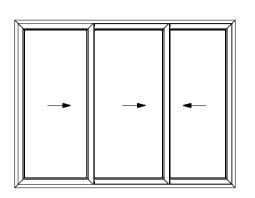


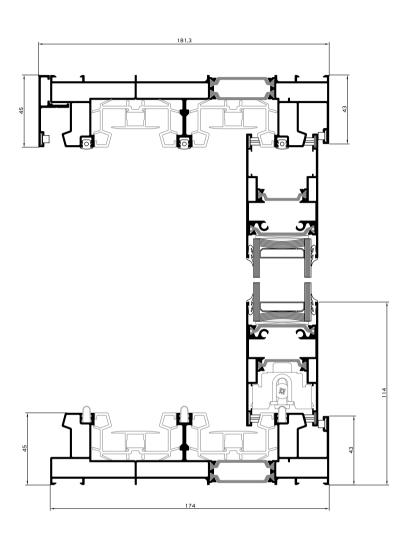


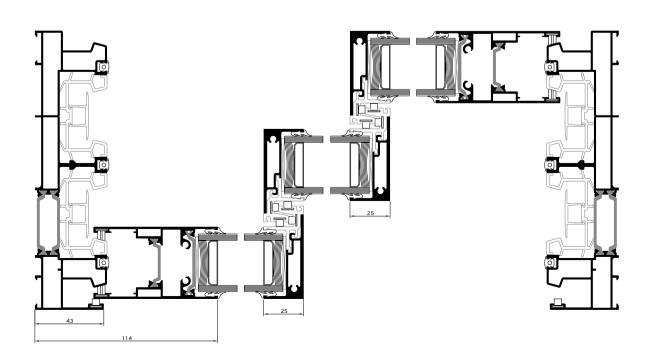
#### **∕NUmil>**SMARTIA M450

## **SLIDING**

3 Sashes / 3 Track

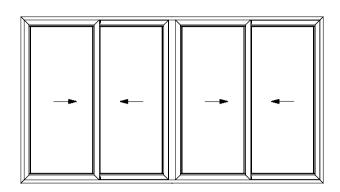


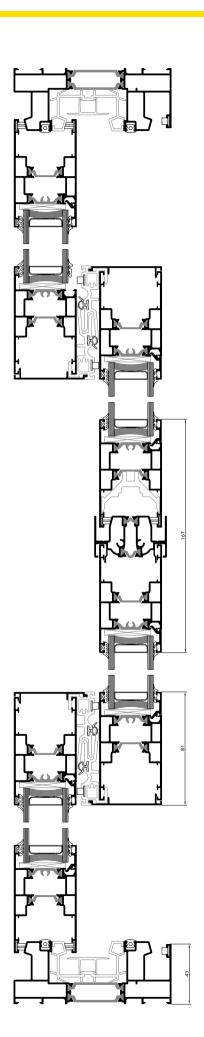


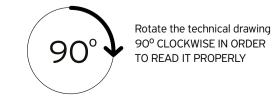


#### **SLIDING**

4 Sashes / 2 Track



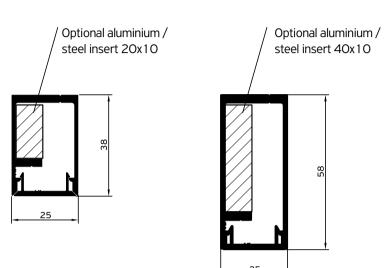


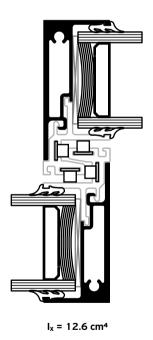


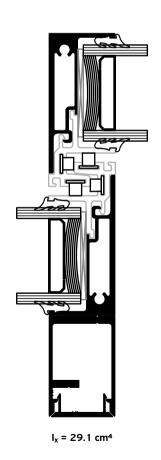
# **∕/lumil** >SMARTIA M450

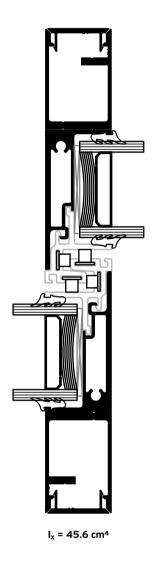
#### **STIFFENERS**

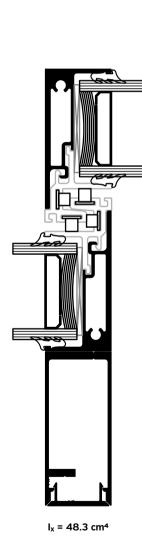
Extra reinforcement at the interlocking profile apart from aesthetics and functionality, offers robustness to the structure and resistance to wind loads for higher sashes

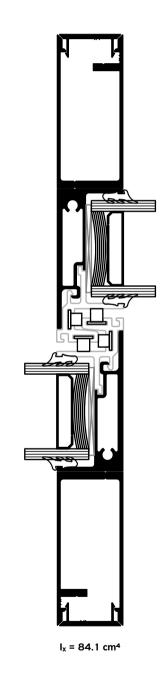










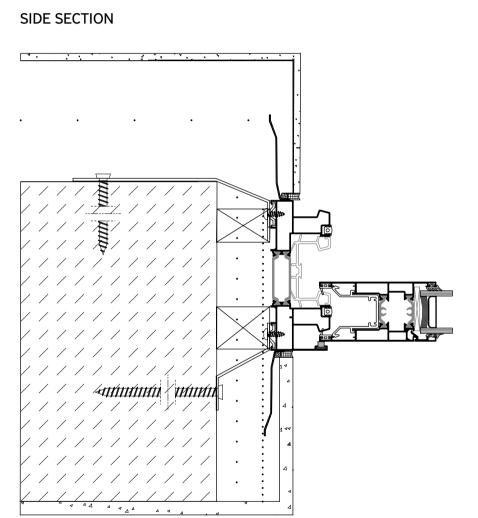




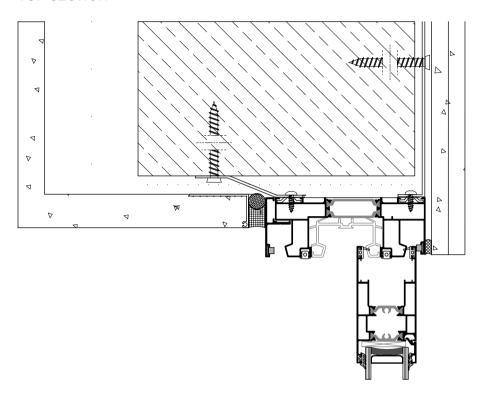


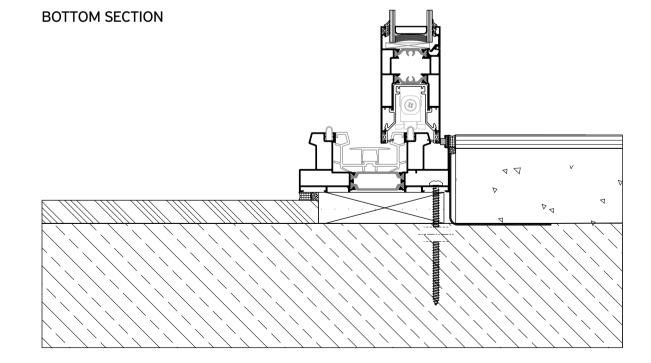
# Installation

PRECOMPRESSED MULTI-FUNCTION SEALING TAPE		
BACKER ROD		
HYBRID SEALANT OR NEUTRAL SILICONE		
STYRODUR HIGH DENSITY BOARD		
MARBLE		
 POLYURETHANE FOAM		
 POLYSTYRENE		
WALL CONSTRUCTION		
WALL FINISH		
REINFORCED CONCRETE		
AIR WATER VAPOR BARRIER TAPE		



#### **TOP SECTION**

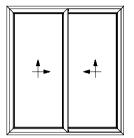




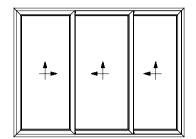


# Applications

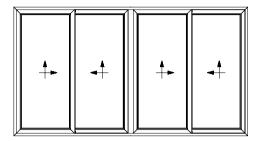
#### LIFT & SLIDE



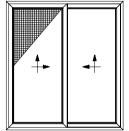
2 SASHES / 2 TRACK



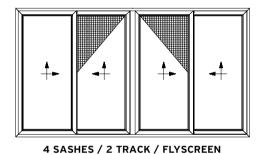
3 SASHES / 3 TRACK



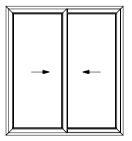
4 SASHES / 2 TRACK



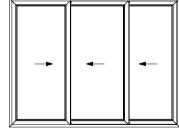
2 SASHES / 2 TRACK / FLYSCREEN



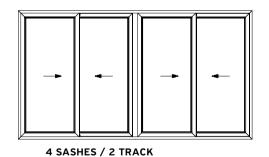
#### **SLIDING**



2 SASHES / 2 TRACK



3 SASHES / 3 TRACK



4 SASHES / 2 TRACK / FLYSCREEN

2 SASHES / 2 TRACK /

FLYSCREEN

Table of performance

#### **CERTIFICATION** CLASSIFICATION **WATER TIGHTNESS** 2A ЗА 5A 6A 7A 88 EN 12208 (50 Pa) (100 Pa) (150 Pa) (200 Pa) (250 Pa) (300 Pa) (450 Pa) (600 Pa) AIR PERMEABILITY 2 4 3 EN 12207 (150 Pa) (300 Pa) (600 Pa) (600 Pa) WIND LOAD RESISTANCE 5 2 4 MAX TEST PRESSURE (400 Pa) (800 Pa) (1200 Pa) (1600 Pa) (2000 Pa) EN 12210 WIND LOAD RESISTANCE С Α В TO FRONTAL DEFLECTION (≤ I/150) (≤ 1/200) (≤ 1/300)

EN 12210

THERMAL PERFORMANCE	DIMENSIONS IN MM (W x H)	$U_{W} \text{ in W/m}^{2} K$ $(U_{g} = 0.8)$	$\mathbf{U}_{W} \text{ in W/m}^{2} K$ $(\mathbf{U}_{g} = 1,0)$	$U_w \text{ in W/m}^2 K$ $(U_g = 1, 1)$
2 SASHES / 2 TRACK (SLIDING)	2300 x 2180	1,33	1,48	1,56
2 SASHES / 2 TRACK (LIFTING-SLIDING)	2300 x 2180	1,41	1,55	1,63

#### www.alumil.com

#### **DISCOVER MORE:**



**ALUMIL HEAD OFFICES** & SHOWROOM - THESSALONIKI

GOGOUSI 8, EFKARPIA THESSALONIKI - GR 56429 TEL.: +30 2313011000

FAX.: +30 231692473 E-MAIL.: info@alumil.com

#### **ALUMIL HEADQUARTERS**

KILKIS INDUSTRIAL AREA

KILKIS - GR 61100

TEL.: +30 23410 79300 FAX.: +30 23410 71988 E-MAIL.: info@alumil.com





















