

Alumil IFS Integrated Flyscreen

CONTENTS


INTEGRATED FLYSCREEN SYSTEM

DESIGN PHILOSOPHY & CHARACTERISTICS	2
ATTENTION TO DETAIL	4
EXPLOITING EVERY CONTEMPORARY NEED	6
SECTIONS	8
INSTALLATION	12
APPLICATIONS	16

/lumil >IFS

The new ALUMIL Integrated Flyscreen represents the evolution of flyscreens ...

for minimal sliding systems while it combines **absolute protection** from insects with high aesthetics.




DESIGN PHILOSOPHY

∂ CHARACTERISTICS

- The new integrated flyscreen remains completely invisible, hidden into the wall providing an unobstructed view and maximizing the natural light.
- Easy and safe access thanks to flat or eclipse track, ideal for children, elders and people with special needs.
- The flyscreen can be opened to any desired position and securely be sealed with the sash.
- The operation of the flyscreen is fully controlled by spring mechanism, which efficiently prevents abrupt or rapid closure.
- During closure, the sash pushes the flyscreen, so that the interior environment is constantly protected and not exposed to insects.
- In case of maintenance, the flyscreen can be detached easily without impacting the frame or the wall finish.

DIMENSIONS

MAXIMUM WIDTH	2,0 m
MAXIMUM HEIGHT	3,2 m



ATTENTION

Specially designed Alumil branded handle flash to the wall.





Uncompromising quality of mesh for long-lasting performance, optimal airflow and visibility.


TO DETAIL







The caterpillar at the bottom maintains the flyscreen mesh stretched and insures functionality over time.



The minimal design of Alumil systems SUPREME S650 PHOS and SMARTIA M630 PHOS is enhanced with the integrated flyscreen.

THE NEW SOLUTION CAN COOPERATE PERFECTLY WITH THE FOLLOWING VERSIONS:

SUPREME S650 ECLIPSE



SUPREME S650 PHOS

LOW THRESHOLD



SMARTIA M630 PHOS

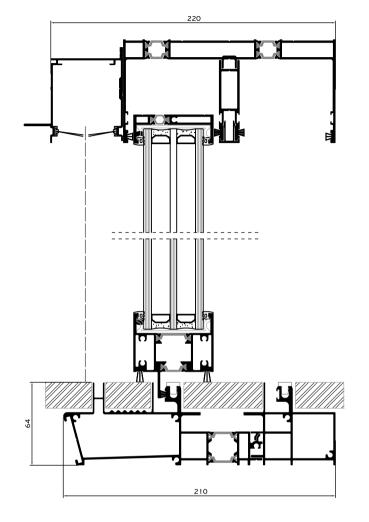
- WITHOUT SUBSILL
- WITH SUBSILL

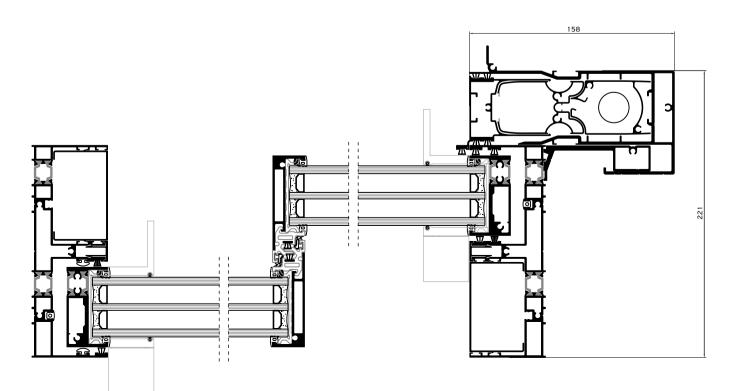


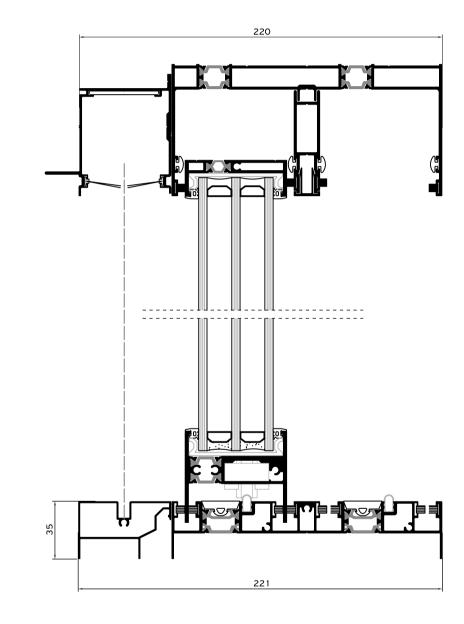


SUPREME S650 ECLIPSE

SUPREME S650 PHOS Low threshold





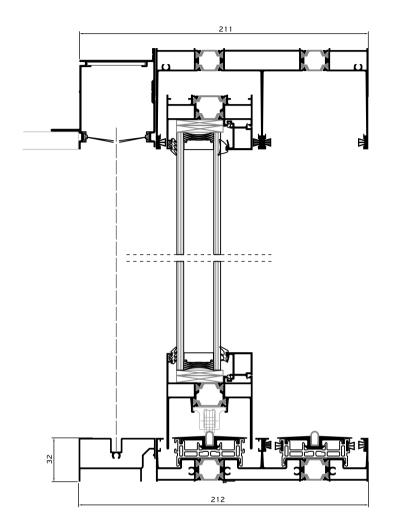


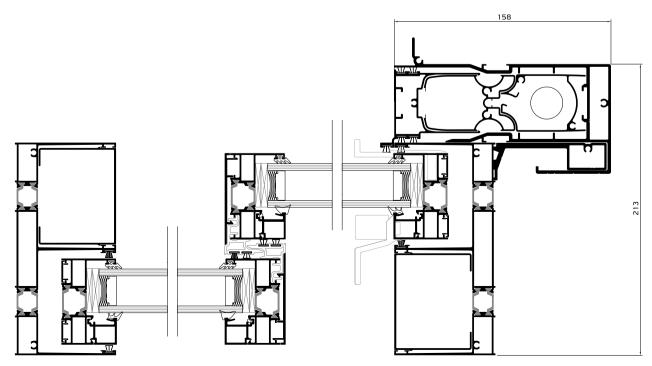


SMARTIA M630 PH0S

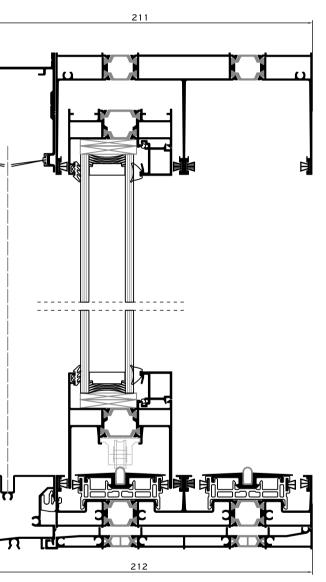
Without subsill

SMARTIA M630 PH0S With subsill



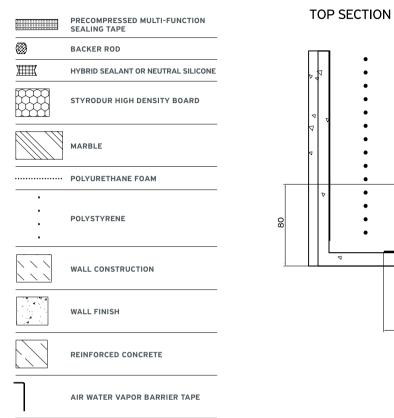


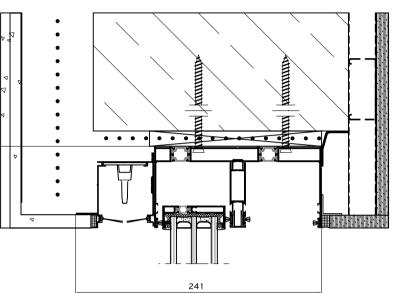


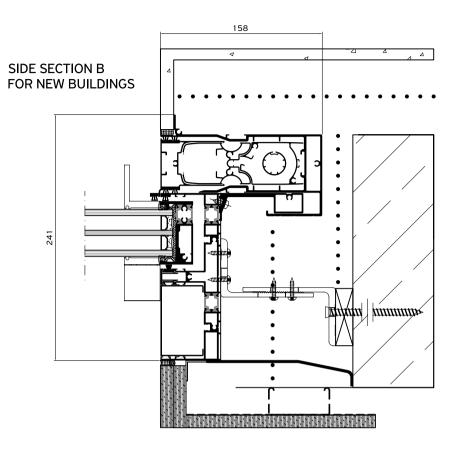


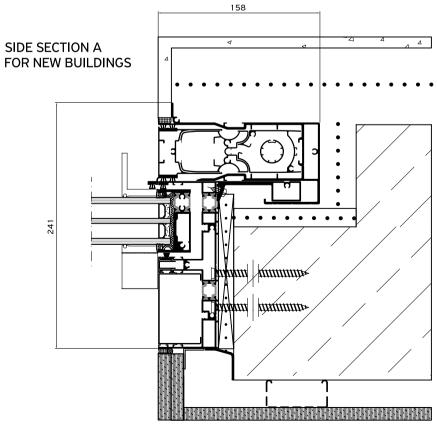


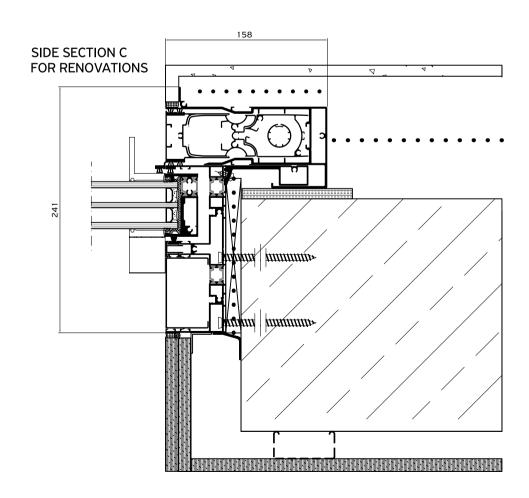
Installation







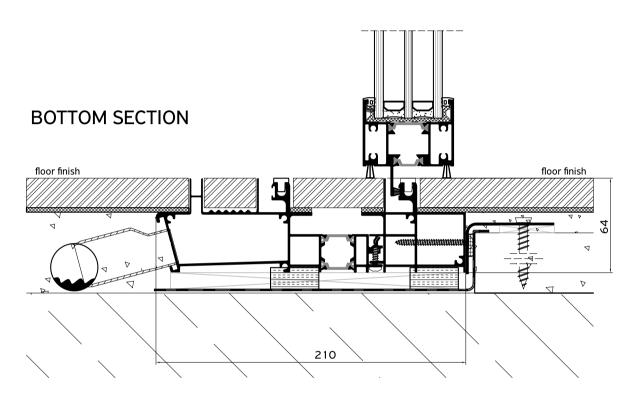






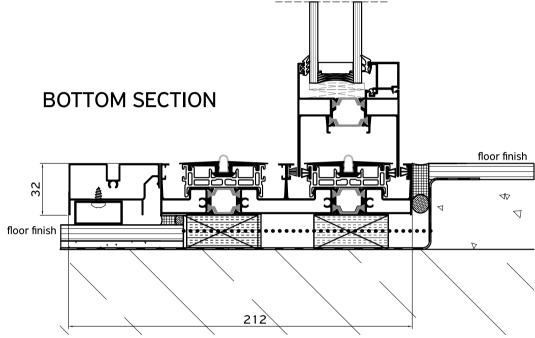
Installation

SUPREME S650 ECLIPSE



SMARTIA M630 PHOS

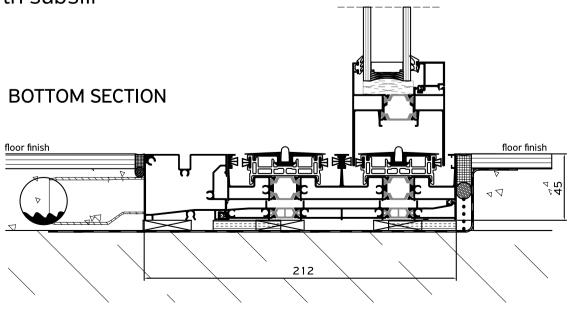
Without subsill

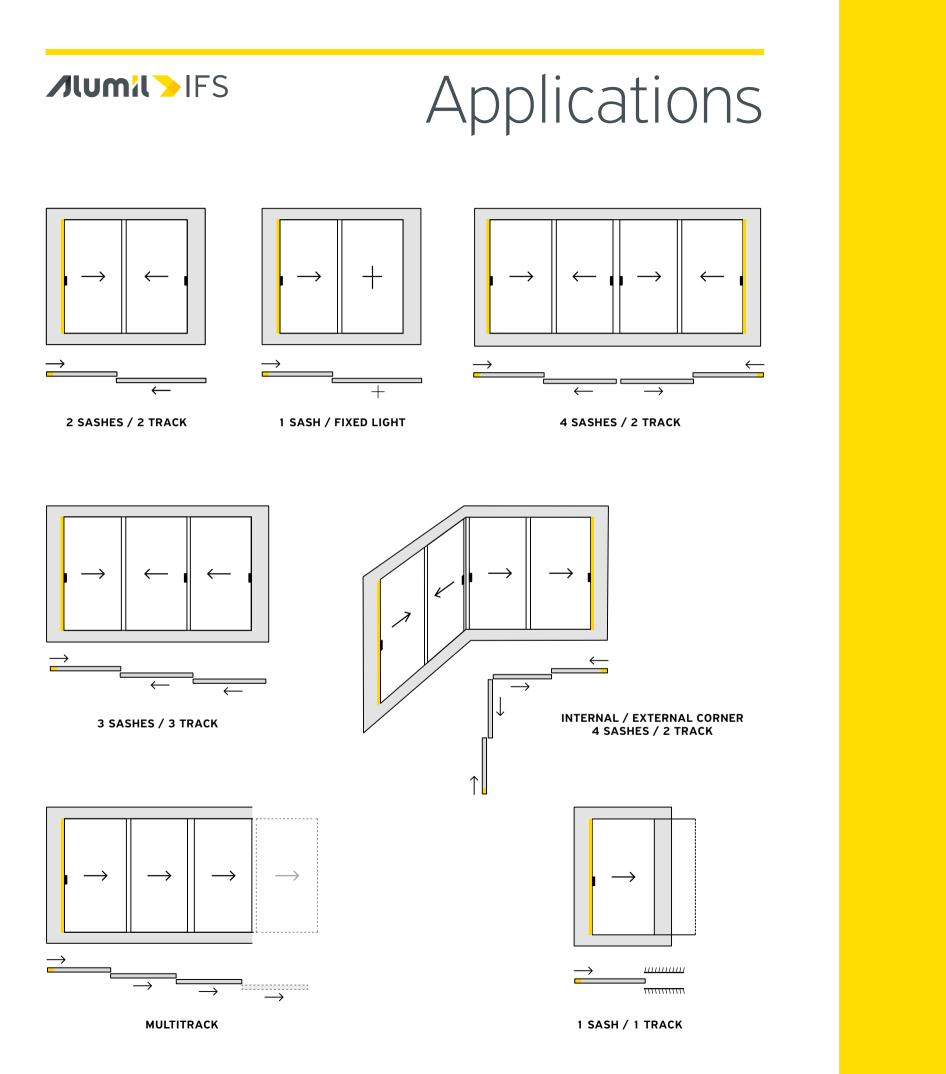


SUPREME S650 PHOS

Low threshold **BOTTOM SECTION** floor finish 35 floor finish •••> 220

SMARTIA M630 PHOS With subsill





ALUMIL HEAD OFFICES & SHOWROOM - THESSALONIKI

EN JUNE 2023

GOGOUSI 8, EFKARPIA THESSALONIKI - GR 56429

TEL.: +30 2313 011000 FAX.: +30 2310 692473 EMAIL.: info@alumil.com

ALUMIL HEADQUARTERS

KILKIS INDUSTRIAL AREA KILKIS - GR 61100

TEL.: +30 23410 79300 FAX.: +30 23410 71988 EMAIL.: info@alumil.com

www.alumil.com

